

MPPT Integrated Constant-Current Charge Controller for Solar Street Lights

SR-DM160/SR-DM160-U




























Main Features

- Features true MPPT functions, applicable to monocrystalline, polycrystalline and amorphous silicon solar panels serially connected in various numbers, significantly improving the solar panels' energy utilization ratio.
- Adopts the MPPT solar charging technology, with a max. solar panel open-circuit voltage Voc ≤ 60V and a max. solar panel power Pm ≤ 260W.
- Features load boost constant-current output, able to directly power a maximum of 18 light bulbs in series, with a max. load power Pled ≤ 120 W.
- Adopts an improved charging algorithm that supports 12 V and 24 V lead-acid batteries and lithium batteries, and the user can set the operating modes for lead-acid batteries or lithium batteries accordingly.
- Boasts a load triple-stage brightness adjustment and morning on design, with an operating duration adjustable from 0 to 15 hours and a power settable from 0 to 100%.
- Features a system status log function, able to record a maximum of 7 days of system status, comprehensively and effectively monitoring the system's conditions.
- Data communication adopts a multi-time two-way handshake protocol and a data compression algorithm, realizing precise and fast data transmission.
- Features an intelligent power mode which can extend the battery life to its top limit by adjusting the load power automatically according to the remaining battery capacity.
- True constant current rather than current-limiting control ensures smooth and stable output current, effectively reducing LED light attenuation and extending LED service life.
- With an infrared remote control function, operations including setting parameters, reading status and viewing historical data can be conducted.
- A metal case and an IP68 waterproof level enable the device to operate in various kinds of tough conditions.
- An overheat protection function enables the device to scale down the load or shut off the load completely when its temperature exceeds a certain point.
- A range of protection measures such as battery reverse-connection protection, LED short-circuit and open-circuit protection, etc., put the system under comprehensive and constant guard.

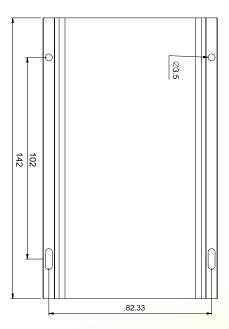
The following are functions of "-U" series

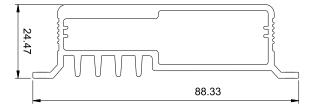
- Boasts a wireless Internet communication function, able to conduct remote monitoring and real-time management on street lights via the solar power street light management system.
- · Supports remote light on/off switching and dimming, as well as modification of battery and load parameters.
- Monitors solar panel voltage, current and power, battery charging and discharging current and voltage, load operating status, controller operating status and other data, and automatically triggers alarms when failures are detected.

Exterior



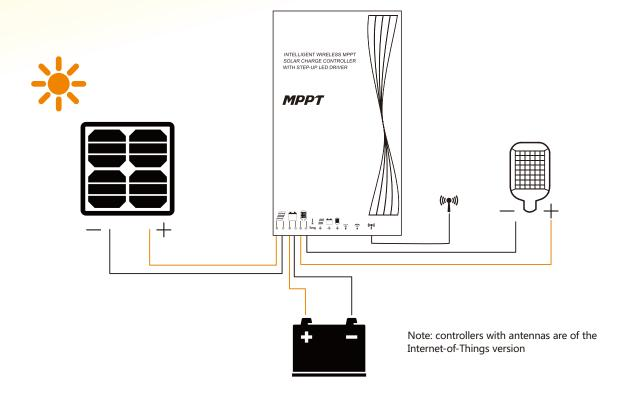
Installation Dimensions





DM160/DM160-U 's dimensions are as follows: External dimensions: 142x88.3x24.5(mm) Installation dimensions: 102×82.33(mm) Installation hole diameter: 3.5(mm)

Wiring Diagram



State Indicators

LED indicator	Indicated item	Status	Meaning	
	Charging	Steady on	Solar panel voltage higher than light control voltage	
		Off	Solar panel voltage lower than light control voltage	
		Slow flashing	Charging in process	
		Quick flashing	System over-voltage	
<u> </u>		Steady on	Normal battery function	
	Battery	Off	Battery not connected	
		Quick flashing	Battery over discharged	
		Steady on	Load turned on	
	Load	Slow flashing	Open-circuit LED load	
		Quick flashing	Short-circuit LED load	
		Off	Load switched off	

Parameters

Parameter	Value			Adjustable or not	Default
Model		DM160	DM160-U		
No-load loss	28mA/12V;17mA/24V 42mA/12V;23mA		42mA/12V;23mA/24V		
System voltage	12V/24V				
Charging current	15A				
Max. solar panel power	200W/12V;400W/24V				
Solar panel input voltage	<60V				
MPPT tracking efficiency	>99%				
Charging conversion efficiency	90% \sim 96%				
Load conversion efficiency	90% \sim 96%				
Output current	70mA∼5600mA			√	900mA
Load current accuracy	±3% (load current > 300mA)				
Max. load power	80W/12V;160W/24V				
Load output voltage	<60V				
Load current accuracy	±3% (load current > 300mA)				
Over-voltage protection		17.0V	; ×2/24V		
Charging voltage limit	_	15.5V	; ×2/24V		
Equalizing charging voltage	Lea	(Boost charging volta	ige+0.2V); ×2/24V(25°C)		14.6V
Equalizing charging time	ป-ac	1	hours		
Equalizing charging interval	Lead-acid batteries	3	30 days		
Boost charging voltage		7.5V~15.5V	; ×2/24V(25°C)	√	14.4
Boost charging time	g. 4 hours				
Floating charging voltage		7.5V∼15.5V	; ×2/24V(25°C)	√	13.8
Temperature compensation factor		-3.0n	nV/°C/2V		
Over-voltage protection		(over charge volta	ge+2V) ; ×2/24V(25°C)	√	16.6V
Whether charging is prohibited below 0 °C	Lit! bat	Ye	es, No	√	No
Overcharge voltage	Lithium batteries	7.5V∼15.5V	'; ×2/24V(25°C)	V	14.6V
Overcharge recovery voltage	SS	7.5V~15.5V	'; ×2/24V(25°C)	√	13.6V
Over-discharge voltage	7.5V∼15.5V; ×2/24V(25°C)		V	11.0V	
Over-discharge recovery voltage	7.5V~15.5V; ×2/24V(25°C)			√	12.6V
Light control voltage	5V∼11V; ×2/24V			V	10V
Light control delay	1~50min			√	1min
Operating temperature	-35°C ∼ +65°C				
Protection degree	IP68				
Weight(g)	480				
Dimensions (mm)	142x88.3x24.5				

Note: parameter settings shall comply with the following rule, i.e. Boost charging voltage > floating charging voltage > over-discharge recovery voltage > over-discharge voltage.